Volume 9 – Number 1 May 2005

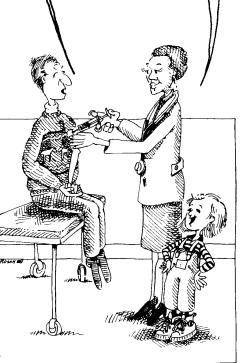
VACCINATE ADULTS!

A bulletin for adult medicine specialists from the Immunization Action Coalition

Highlighting the latest developments in routine adult immunization and chronic hepatitis B virus infection.

My neighbor had to be revaccinated because vaccine was stored at the wrong temperature.

Don't worry. In our office we follow CDC guidelines for storage and handling of vaccines (which our staff accesses at www2a.cdc.gov/nip/isd/shtoolkit/splash.html). We also use IAC materials such as those located on page 10.



Artwork courtesy of New York State Department of Health

What's Inside?

Ask the Experts	1
Vaccine Highlights	4
Hepatitis B Virus Transmitted in	
U.S. Long-Term-Care Facilities	5
PPV23: CDC answers your questions	7
Vaccine Storage & Handling: Four resources.	10
Immunization Resources Order Form	11
Support IAC Today!	12

Ask the Experts

Editor's note: The Immunization Action Coalition thanks William L. Atkinson, MD, MPH; Andrew T. Kroger, MD, MPH; Eric E. Mast, MD, MPH; and Linda A. Moyer, RN, of the Centers for Disease Control and Prevention (CDC) for answering the following questions for our readers. Dr. Atkinson is a medical epidemiologist, and Dr. Kroger is a medical officer, both at CDC's National Immunization Program. Dr. Mast is chief, Prevention Branch, and Ms. Moyer is an epidemiologist, both at CDC's Division of Viral Hepatitis.

Immunization questions

by William L. Atkinson, MD, MPH, and Andrew T. Kroger, MD, MPH

We've heard that several new vaccine products may be licensed soon. Please tell us more about them.

A second product that combines acellular pertussis vaccine with the adult formulation of tetanus and diphtheria is expected to be licensed in the next several months (see Vaccine Highlights, p. 4). A new combination MMR and varicella vaccine is also expected soon. It is anticipated that the ACIP will discuss the use of these vaccines at its June 29–30 meeting.

Immunization questions?

- Email nipinfo@cdc.gov
- Call your state health dept. (phone numbers at www.immunize.org/coordinators)

What is the difference between the existing meningococcal polysaccharide vaccine (MPSV4) and the new conjugate vaccine (MCV4)?

The new conjugate vaccine is believed to have several advantages over the existing polysaccharide vaccine, such as reduction in bacterial carriage in the nose and throat and longer duration of the following: immunity, induction of immunologic memory, and booster responses. These advantages may result in better herd immunity.

Will MCV4 provide protection against all serogroups?

No. The conjugate vaccine, like the polysaccharide vaccine, contains antigen for serogroups A, C, Y, and W-135. Serogroups C and Y account for about two-thirds of invasive meningococcal disease in the United States. Serogroups A and W-135 are rare in this country. Serogroup B, which accounts for about a third of invasive disease, is not included in the vaccine. Work is underway to develop a vaccine for serogroup B.

How should the MCV4 be administered?

MCV4 should be administered IM, whereas MPSV4 should be given SC.

Who is recommended to receive MCV4?

MCV4 is currently approved by the Food and Drug Administration (FDA) for persons 11-55 years of age (use in younger persons may be approved in the future). Groups for whom ACIP has recently recommended MCV4 include all children at the pre-adolescent visit (11-12 years of age), children entering high school (15 years of age), college freshmen who will be living in a dormitory, and other adolescents who wish to reduce their risk of meningococcal disease. Among highrisk persons in the 11-55 year age range, MCV4 indications are the same as MPSV4 indications: having terminal complement component deficiency and/or asplenia, traveling to areas of the world with high rates of meningococcal disease, working in certain laboratory settings, etc.

Can vaccinations be given without a physician's order?

Vaccines are controlled substances and must always be dispensed with a prescription or order from a physician or other healthcare provider authorized to prescribe medications (such as a nurse practitioner, in some areas). However, there are situations where vaccines can be administered using authorized and signed standing orders. In these situations the physician or other healthcare provider does not need to be physically present for the vaccine to be administered. *Ed. note: for more information on standing orders, see box on p.* 2.

Is it necessary to wear gloves when we administer vaccinations?

No. Gloves are not required when administering vaccinations, unless the person administering the vaccine is likely to come into contact with potentially infectious body fluids or has an open lesion on their hand.

(continued on page 8)

Sign up for IAC Express!

To subscribe, send an email message to **express@immunize.org** and place the word SUBSCRIBE in the "Subject:" field. You'll receive timely immunization and viral hepatitis news via email on Mondays.

Vaccinate Adults!

Immunization Action Coalition Hepatitis B Coalition

1573 Selby Avenue, Suite 234 St. Paul, MN 55104 Phone: (651) 647-9009 Fax: (651) 647-9131 Email: admin@immunize.org Websites: www.immunize.org www.vaccineinformation.org www.hepprograms.org www.izcoalitions.org

Vaccinate Adults is a semiannual publication of the Immunization Action Coalition (IAC) written for health professionals. All content is reviewed by the Centers for Disease Control and Prevention (CDC) for technical accuracy, with the exception of opinion pieces written by non-CDC authors. This publication is supported by CDC Grant Nos. U66/CCU524042 and U50/CCU523259. The content is solely the responsibility of IAC and does not necessarily represent the official views of CDC. Circulation is approximately 130,000. ISSN 1526-1824.

Publication Staff

Editor: Deborah L. Wexler, MD Associate Editor: Diane C. Peterson Managing Editor: Dale Thompson Editorial Asst.: Janelle Tangonan Anderson Consultant: Teresa Anderson, DDS, MPH Layout: Kathy Cohen

IAC Staff

Assistant to the Director: Becky Payne Office Administrator: Robin VanOss Administrative Asst.: Susan Broadribb Website Design: Lantern WebTM

IAC Express is IAC's free email news and announcement service. To subscribe, send an email to express@immunize.org with the word SUBSCRIBE in the "Subject" field.

IAC, a 501(c)3 nonprofit organization, publishes practical immunization information for health professionals to help increase immunization rates and prevent

The Hepatitis B Coalition, a program of IAC, promotes hepatitis B vaccination for all children 0-18 years; HBsAg screening for all pregnant women; testing and vaccination for high-risk groups; and education and treatment for people chronically infected with hepatitis B.

Board of Directors

Diane Holmgren St. Paul Ramsey County Public Health

Anne Kuettel, PHN St. Paul Ramsey County Public Health

James McCord, MD Children's Hospitals & Clinics

Cindy Uldrich United HealthCare

Deborah L. Wexler, MD Immunization Action Coalition

Want an easy way to stay informed between Vaccinate Adults issues?

Subscribe to IAC Express, and you'll receive immunization news every week! Visit www.immunize.org/express.

Many health professionals tell us how much they love getting Vaccinate Adults in the mail twice a year. As one correspondent wrote, "We think your publication is terrific and always has the latest and great-

Our concern is that the news in Vaccinate Adults is only the "latest" as we go to press—by the time our readers receive their copies three weeks later, the immunization world has already changed. For example, we printed the fall issue of Vaccinate Adults in September 2004, and distributed it just before the unexpected influenza vaccine shortage was announced. Through no fault of our own, some of the influenzarelated material we printed was outdated before the issue was even delivered. We had no way to bring our Vaccinate Adults readers up to date, unless they were subscribers to IAC Express, our weekly electronic newsletter.

The benefits of a weekly update are many

We were able to keep our IAC Express readers fully informed about the rapidly changing vaccine-supply situation as it unfolded. For example, CDC published its "Interim Influenza Vaccine Recommendations, 2004-05 Influenza Season" on October 5, and IAC Express reprinted it on October 6, distributing it directly to the email in-boxes of 19,000 subscribers. In October and November alone, IAC Express published 12 issues related to the influenza vaccine shortage, bringing readers information about an array of timely CDC resources.

If you aren't an IAC Express subscriber, you missed receiving this timely information. You continue to miss receiving the unique range of material covered in IAC Express. Subscribers regularly receive news

and information about the following: the latest vaccine recommendations published by CDC; current MMWR articles on vaccines and vaccine-preventable diseases; notices of FDA vaccine license approvals; and updates on new immunization resources from CDC and other organizations. IAC Express also alerts readers to new and revised IAC print education pieces.

Becoming a subscriber is free and easy

Given the value of a weekly update, we're concerned that only about 7% of the 250,000 recipients of our print newsletters subscribe to IAC Express. Published every Monday, IAC Express ensures that healthcare professionals receive the "latest" immunization news. Subscribers describe it as "invaluable" and "essential" to their continuing immunization education.

It just takes a minute to sign up for IAC Express! To subscribe, send an email message to express@immunize.org and place the word SUBSCRIBE in the "Subject:" field.

We urge you to give IAC Express a try. It's free (and you can always unsubscribe). To subscribe, see the information above.

We hope you will come to appreciate these weekly updates as much as the nurse who wrote: "Thank you so much for this truly valuable resource!! IAC Express has become a source of my weekly continuing education, and I am proud to say I have become a reliable upto-date resource for all in my office!!"

Save time & increase vaccination rates with standing orders!

What are the primary benefits of using standing orders? Use of standing orders can dramatically increase immunization rates. It also can save physician time.

How can I find sample standing orders? Go to www.immunize.org/catg.d/p3089.pdf. You'll find background information about standing orders, plus model standing orders for the administration of eight vaccines commonly given to adults.

If you're wondering if Medicare reimburses for pneumococcal vaccinations administered under standing orders, the answer is yes. The cost of the vaccine and its administration to Medicare enrollees is reimbursable under Medicare Part B. Of course, state laws regarding who can administer vaccines still apply.

DISCLAIMER: Vaccinate Adults! is available to all readers free of charge. Some of the information in this issue is supplied to us by the Centers for Disease Control and Prevention in Atlanta, Georgia, and some information is supplied by third-party sources. The Immunization Action Coalition (IAC) has used its best efforts to accurately publish all of this information, but IAC cannot guarantee that the original information as supplied by others is correct or complete, or that it has been accurately published. Some of the information in this issue is created or compiled by IAC. All of the information in this issue is of a time-critical nature, and we cannot guarantee that some of the information is not now outdated, inaccurate, or incomplete. IAC cannot guarantee that reliance on the information in this issue will cause no injury. Before you rely on the information in this issue, you should first independently verify its current accuracy and completeness. IAC is not licensed to practice medicine or pharmacology, and the providing of the information in this issue does not constitute such practice. Any claim against IAC must be submitted to binding arbitration under the auspices of the American Arbitration Association in St. Paul, Minnesota.

Is safeguarding your vaccine supply worth 25 minutes of your time?

That's the time it takes to view this CDC video, which covers temperature monitoring equipment, required documentation and record-keeping, storage and handling procedures, and action steps to take when a problem occurs.

HOW TO PROTECT YOUR VACCINE SUPPLY

"How to Protect Your Vaccine Supply"

Cost is \$15. For 20 or more copies, contact us for discount pricing. For more information or to order online, visit www.immunize.org/vachandling. To order by fax or mail, use the order form on page 11.

Questions? Email admin@immunize.org or call (651) 647-9009.

Do you vaccinate adults or children?

Then your practice needs this training video!



"Immunization Techniques: Safe, Effective, Caring"

developed by California Dept. of Health Services Immunization Branch Available in videotape (VHS) or DVD format. Each comes with presenter's notes and a skills checklist.

Cost is \$30 per copy. For 20 or more copies, contact us for discount pricing. For more information or to order online, visit www.immunize.org/iztech. To order by fax or mail, use the order form on page 11.

Questions? Email admin@immunize.org or call (651) 647-9009.

Immunization record cards for adults!



Give all your adult patients a permanent vaccination record card from IAC. Printed on rip-proof, smudge-proof, waterproof paper, this durable canary-yellow card is sized to fit in a wallet alongside other important cards. To view the card, visit www.immunize.org/adultizcards/pictures.htm.

Buy I box (250 cards) for \$35 (first order of a 250-card box comes with a 30-day money-back guarantee)

Discounts for larger orders: 2 boxes (500 cards) \$65; 3 boxes (750 cards) \$90; 4 boxes (1000 cards) \$110

To order, visit www.immunize.org/adultizcards, or use the order form on page 11. (To receive sample cards, email your request to admin@immunize.org.)

Advisory Board

Liaisons from Organizations

William L. Atkinson, MD, MPH National Immunization Program, CDC

Dennis A. Brooks, MD, MPH, MBA National Medical Association

Stephen L. Cochi, MD, MPH
National Immunization Program, CDC

Stanley A. Gall, MD

Amer. College of Obstetricians & Gynecologists

Bruce Gellin, MD, MPH

National Vaccine Program Office, DHHS

Neal A. Halsey, MD

Institute for Vaccine Safety, Johns Hopkins Univ.

Mark A. Kane, MD, MPH

Children's Vaccine Program at PATH
Samuel L. Katz, MD

Pediatric Infectious Diseases Society

Mary Beth Koslap-Petraco, RN-CS, CPNP

National Assn. of Pediatric Nurse Practitioners

Harold S. Margolis, MD

Pediatric Dengue Vaccine Initiative

Martin G. Myers, MD

National Network for Immunization Information

Kathleen M. Neuzil, MD, MPH

American College of Physicians

Paul A. Offit, MD

Vaccine Education Ctr., Children's Hosp. of Phila.

Walter A. Orenstein, MD

Emory Vaccine Center, Emory University

Mitchel C. Rothholz, RPh

American Pharmacists Association

Thomas N. Saari, MD American Academy of Pediatrics

William Schaffner, MD

Infectious Diseases Society of America

Thomas E. Stenvig, RN, PhD

American Nurses Association

Litjen Tan, PhD

American Medical Association

John W. Ward, MD Division of Viral Hepatitis, NCID, CDC

Walter W. Williams, MD, MPH

Office of Minority Health, CDC

Individuals

Anthony Chen, MD
International Community Health Svcs., Seattle

John D. Grabenstein, RPh, PhD

ImmunoFacts, Burke, VA
Hie-Won L. Hann, MD

Jefferson Medical College, Philadelphia, PA

Neal Holtan, MD, MPH

St. Paul Ramsey Co. Public Health, St. Paul, MN

Margaret K. Hostetter, MD Yale University, New Haven, CT

Edgar K. Marcuse, MD, MPH

University of Washington School of Medicine

Brian J. McMahon, MD

Alaska Native Medical Center, Anchorage, AK

Gregory A. Poland, MD

Mayo Clinic, Rochester, MN

Sarah Jane Schwarzenberg, MD
University of Minnesota

Coleman I. Smith, MD

Minnesota Gastroenterology, Minneapolis, MN

Richard K. Zimmerman, MD, MPH
University of Pittsburgh

Deborah L. Wexler, MD

Executive Director

Vaccine Highlights

Recommendations, schedules, and more

Editor's note: The information on these pages is current as of May 12, 2005.

ACIP statements

All clinicians should have a set of Advisory Committee on Immunization Practices (ACIP) statements, the public health recommendations on vaccines, published periodically in the *Morbidity and Mortality Weekly Report (MMWR)*. Free continuing education credits are available for reading many of the statements and completing the brief test at the end of the statement. To obtain ACIP statements

- Download individual statements from links on IAC's website: www.immunize.org/acip
- Download individual statements from CDC's website: www.cdc.gov/nip/publications/aciplist htm
- Call the CDC-INFO Contact Center at (800) CDC-INFO [(800) 232-4636]

Vaccine news

On May 3, FDA approved GlaxoSmithKline's biologics license application for Boostrix, a tetanus toxoid, reduced diphtheria toxoid, and acellular pertussis vaccine, adsorbed (Tdap). It is indicated for active booster immunization against diphtheria, tetanus, and pertussis for individuals ages 10–18 years. To view the package insert, go to www.fda.gov/cber/label/tdapgla050305LB.pdf. It is anticipated that ACIP will discuss the use of this vaccine at its June 29–30 meeting.

On Feb. 10–11, the ACIP met and deliberated on the use of influenza vaccines for the 2005–06 influenza season. Among the changes was the addition of people with certain neuromuscular conditions that compromise respiratory function to the groups for whom vaccination is now recommended. This and other changes will be included in the annual "Recommendations of the ACIP: Prevention and Control of Influenza," which is expected to be published in *MMWR* in May.

On Jan.14, FDA approved sanofi pasteur's (formerly Aventis Pasteur) biologics license application for Menactra, a conjugated meningococcal vaccine (MCV4). The vaccine is for the prevention of invasive meningococcal disease caused by *Neisseria meningitidis* serogroups A, C, Y, and W-135. It may be used in persons 11–55 years of age. To view the package insert, go to www.fda.gov/cber/label/mpdtave011405 LB.pdf.

On Feb. 10, ACIP voted to recommend routine vaccination with MCV4 for two age cohorts: children ages 11-12 years and adolescents age 15 years. In addition, ACIP voted to recommend routine meningococcal vaccination of all college freshmen living in dormitories, preferably with MCV4. Publication of the revised ACIP statement is anticipated in late May. A revised interim Vaccine Information Statement (VIS), dated 4/04/05, has been issued. It should be used with MCV4 and can also be used with the meningococcal polysaccharide vaccine (MPSV4). The older VIS dated 7/28/03, may only be used with MPSV4. To obtain this new VIS and all other VISs, some in up to 32 languages, go to www.immunize.org/vis.

On Nov. 3, 2004, the Centers for Medicare & Medicaid Services (CMS) issued Medicare's final rule for physician payment for 2005, effective Jan. 1. The final rule increased payments for vaccinations and other types of injections. For example, the average payment for administering injectable influenza vaccine increased from \$8 to \$18. Physicians can now also be paid for vaccinations, even when performed on the same day as other Medicare-covered services. For more information, go to www.cms.hhs.gov/media/press/release.asp?Counter=1248.

On March 24, 2004, FDA approved a supplement to Aventis Pasteur's license application for Decavac, the preservative-free formulation of tetanus and diphtheria (Td) toxoids adsorbed, for adult use. It is indicated for use as a routine Td booster every 10 years and may be used in persons 7 years of age or older.

Influenza & PPV rates for 2003

On Nov. 5, 2004, CDC published "Influenza and Pneumococcal Vaccination Coverage Among Persons Aged ≥65 Years and Persons Aged 18-64 Years with Diabetes or Asthma-U.S, 2003" in the MMWR, Vol. 53 (43). Although substantial increases in vaccination rates for adults 65 years and older have occurred over the last decade for both influenza (+20%) and pneumococcal polysaccharide vaccines (+36.8%), they still fall below the national health objectives of 90% for 2010. Of even greater concern, vaccination rates for noninstitutionalized adults 18-64 years with high-risk conditions (e.g., asthma, diabetes) are seriously below the 2010 target of 60%. The 2003 state vaccination rates can be viewed in the table to the right. To read the complete MMWR article, go to www.cdc.gov/mmwr/preview/mmwrhtml/mm5343a2.htm.

2003 Vaccination Rates for Influenza & PPV

The table below displays (1) influenza and pneumococcal (PPV) vaccination rates among adults ages \geq 65 years, (2) influenza vaccination rates among adults ages 18–64 years with asthma or diabetes, and (3) pneumococcal vaccination rates among adults ages 18–64 years with diabetes.

		Influenza		PI	PPV			
State	≥65 yrs	Asthma	Diab.	≥65 yrs	Diab.			
U.S.	69.9	34.0	49.0	64.2	37.1			
AL	70.2	33.8	47.4	61.4	34.8			
AK	66.5	38.7	50.4	59.6	41.2			
AZ	68.9	33.9	54.4	65.5	33.8			
AR	71.0	40.2	45.2	61.9	30.7			
CA	72.5	28.7	40.2	65.2	29.5			
CO	74.2	39.0	52.7	69.1	41.2			
CT	74.3	39.9	54.8	64.5	33.5			
DE	70.0	34.8	44.0	67.4	27.9			
DC	63.0	24.7	41.8	50.1	*			
FL	65.9	28.8	43.4	64.5	43.7			
GA	67.0	31.6	38.2	60.5	26.2			
HI	71.6	42.0	57.5	44.5	26.4			
ID	70.3	31.3	54.6	67.2	38.6			
IL	63.3	32.4	38.1	56.7	29.4			
IN	66.1	33.7	46.6	61.5	40.5			
IA	77.5	31.3	62.2	71.4	48.5			
KS	70.8	30.4	49.8	60.3	33.9			
KY	69.1			59.6				
LA	68.3	29.7 36.6	46.6	64.2	33.8			
ME	74.8	39.3	49.0	64.8	35.0			
MD	68.4	38.4	46.6	62.0	38.0			
MA	74.9	36.8	49.7	69.4	39.1			
MI	67.5	34.3	42.1	62.7	38.0			
MN	80.3	40.1	56.3	73.0	33.6			
MS	69.0	30.4	39.8	61.8	22.6			
MO	69.9	31.9	48.6	61.1	35.2			
MT	72.8	46.6	58.8	69.1	58.2			
NE	73.6	43.1	57.0	64.8	37.7			
NV	60.0	27.8	29.0	63.2	40.0			
NH	73.9	36.8	61.9	69.3	50.6			
NJ	67.2	31.6	41.9	62.4	29.6			
NM	72.4	39.7	61.3	63.9	46.1			
NY	68.0	38.6	53.5	61.7	43.6			
NC	68.8	34.0	46.1	66.6	38.3			
ND	73.0	38.8	56.3	71.2	36.4			
OH	68.0	30.4	38.0	64.7	41.8			
OK	75.8	38.0	53.9	68.6	41.3			
OR	70.5	34.4	54.5	71.7	48.4			
PA	69.2	33.6	59.3	66.1	37.1			
RI	76.2	42.0	58.9	69.3	46.6			
SC	69.3	38.9	52.1	63.0	34.9			
SD	77.9	45.8	62.4	63.7	37.7			
TN	69.1	32.8	47.4	60.8	28.1			
TX	67.7	31.9	40.8	62.0	29.2			
UT	74.8	30.9	53.1	66.2	53.4			
VT	74.1	30.7	56.0	66.1	40.7			
VA	69.6	32.9	45.1	65.2	34.8			
WA	73.4	36.5	50.5	68.6	43.8			
WV	69.1	37.5	52.4	63.8	40.3			
WI	72.1	34.3	58.0	66.7	55.5			
WY	72.6	46.6	47.3	70.4	46.0			
		lents too sma		oninaful on				

^{*}Number of respondents too small for meaningful analysis.

Hepatitis B Virus Transmitted in U.S. Long-Term-Care Facilities

Good infection-control practices can prevent patientto-patient HBV transmission in all healthcare settings

Dr. Deborah Wexler's note: In the article below, which is reprinted in its entirety from the March 11, 2005, issue of Morbidity and Mortality Weekly Report, CDC reports on recent outbreaks of HBV infection among patients undergoing blood glucose monitoring in three U.S. long-term—care (LTC) facilities. Two patients died. CDC attributes the outbreaks to shared devices and other breaks in infection-control practices related to blood glucose monitoring.

Included in the article are several CDC-recommended practices health professionals should follow to prevent patient-to-patient HBV transmission from diabetes-care procedures in LTC settings. Though the recommendations were written for specific settings (LTC facilities), many are important for staff in all healthcare settings to follow. HBV is transmitted in a variety of medical settings, as the articles in the reference section make clear. It is up to us, as health professionals, to see to it that every setting in which we provide services for patients is taking proper precautions to prevent transmission of hepatitis B virus to patients.

Transmission of Hepatitis B Virus Among Persons Undergoing Blood Glucose Monitoring in Long-Term-Care Facilities—Mississippi, North Carolina, and Los Angeles County, California, 2003–2004

Regular monitoring of blood glucose levels is an important component of routine diabetes care (1). Capillary blood is typically sampled with the use of a fingerstick device and tested with a portable glucometer. Because of outbreaks of hepatitis B virus (HBV) infections associated with glucose monitoring, CDC and the Food and Drug Administration (FDA) have recommended since 1990 that fingerstick devices be restricted to individual use (2,3). This report describes three recent outbreaks of HBV infection among residents in long-termcare (LTC) facilities that were attributed to shared devices and other breaks in infection-control practices related to blood glucose monitoring. Findings from these investigations and previous reports suggest that recommendations concerning standard precautions and the reuse of fingerstick devices have not been adhered to or enforced consistently in LTC settings (2–5). The findings underscore the need for education, training, adherence to standard precautions, and specific infection-control recommendations targeting diabetes-care procedures in LTC settings (4-6) (Box 1).

The three outbreaks described in this report were all reported by state or local health departments to CDC, which provided epidemiologic and laboratory assistance. In each of the three LTC settings, residents were tested for serologic markers for HBV infection. Under the case definitions used in these investigations, residents who tested positive for IgM antibody to hepatitis B core antigen (anti-HBc) were defined as having acute HBV infection. Residents who tested positive for hepatitis B surface antigen (HBsAg) and total anti-HBc, but who tested negative for IgM anti-HBc, were considered

to have chronic HBV infection. Residents who tested positive for total anti-HBc, but who tested negative for HBsAg, or those who had antibody to HBsAg (anti-HBs) ≥10 milli-International Units (mIU) per milliliter were considered immune to HBV infection. Residents were considered susceptible to HBV if they had no HBV markers. A retrospective cohort study was performed as part of each investigation; the study was restricted to acutely infected and susceptible residents to identify risk factors. In all three investigations, staff members were evaluated; none were identified as sources of infection. Medical records were reviewed and infection-control procedures were assessed through direct observation and by interviews with nursing staff members.

Nursing Home A, Mississippi

During November–December 2003, the Mississippi Department of Health received reports of two fatal cases of acute HBV infection among residents of nursing home A. The first patient with recognized symptoms of HBV infection had received serologic testing for viral hepatitis infection in June 2003 as part of a hospital emergency department evaluation for abdominal pain. Although this patient was found to have a positive test for IgM anti-HBc, indicating acute HBV infection, and the finding was noted in the patient's chart in September 2003, nursing home A did not contact the state health department or initiate an internal investigation. Subsequently, the patient died.

In December 2003, after a second patient with acute HBV infection had died, and after a third with acute HBV infection was reported, serologic testing was performed on specimens from all 158 residents. Test results were available for 160 residents, including the two decedents; 15 (9%) had acute HBV infection, one was chronically infected,

(continued on page 6)

BOX 1. Recommended practices for preventing patient-to-patient transmission of hepatitis viruses from diabetes-care procedures in long-term-care settings

Diabetes-care procedures and techniques

- Prepare medications such as insulin in a centralized medication area; multidose insulin vials should be assigned to individual patients and labeled appropriately.
- Never reuse needles, syringes, or lancets.
- Restrict use of fingerstick capillary blood sampling devices to individual patients.
- Consider using single-use lancets that permanently retract upon puncture.
- Dispose of used fingerstick devices and lancets at the point of use in approved sharps containers.
- Assign separate glucometers to individual patients. If a glucometer used for one patient must be reused for another patient, the device must be cleaned and disinfected. Glucometers and other environmental surfaces should be cleaned regularly and whenever contamination with blood or body fluids occurs or is suspected.
- Store individual patient supplies and equipment, such as fingerstick devices and glucometers, within patient rooms when possible.
- Keep trays or carts used to deliver medications or supplies to individual patients outside patient rooms. Do not carry supplies and medications in pockets.
- Because of possible inadvertent contamination, unused supplies and medications taken to a patient's bedside during fingerstick monitoring or insulin administration should not be used for another patient.

Hand hygiene and gloves

- Wear gloves during fingerstick blood glucose monitoring, administration of insulin, and any other procedure involving potential exposure to blood or body fluids.
- Change gloves between patient contacts and after every procedure that involves potential exposure to blood or body fluids, including fingerstick blood sampling. Discard gloves in appropriate receptacles.
- Perform hand hygiene (i.e., hand washing with soap and water or use of an alcohol-based hand rub) immediately after removal of gloves and before touching other medical supplies intended for use on other patients.

15 (9%) were immune, and 129 (81%) were susceptible. Percutaneous and other possible exposures among residents were evaluated. Among 38 residents who routinely received fingersticks for glucose monitoring, 14 had acute HBV infection, compared with one of 106 residents who did not receive fingersticks (relative risk [RR] = 39.0; 95% confidence interval [CI] = 5.3–290.0).

Glucose monitoring of 14 residents with acute HBV infection and the resident with chronic HBV infection was performed by staff members based at the same nursing station. Reviews of infectioncontrol practices and site inspections indicated that each of the four nursing stations in nursing home A was equipped with one glucometer and one spring-loaded, pen-like fingerstick device. Staff members reported that a new end cap and lancet assembly was used for each fingerstick procedure; however, the spring-loaded barrel and glucometer were not routinely cleaned between patients. Investigators also observed that insulin and other multidose medication vials were not labeled with patient names or the dates the vials were opened. In an anonymous survey, several staff members reported observing other workers reuse a needle or lancet or fail to change gloves between patients. No other percutaneous exposures were associated with illness.

Assisted Living Center B, Los Angeles County, California

During January–February 2004, the Los Angeles County Department of Health Services received reports of four residents with diabetes in assisted living center B who had acute HBV infection during November 2003–January 2004. Because these

initial reports were among residents with diabetes, serologic testing was performed in January 2004 on residents who had received fingersticks for blood glucose monitoring during May-December 2003. Of 22 residents tested (three declined), eight (36%) had acute HBV infection, including the four residents previously identified; six (27%) were immune (and excluded from the analysis), and none had chronic infection. Reviews of patient records indicated that one of the acutely infected residents had been repeatedly tested at a separate hemodialysis center and had seroconverted to HBsAg-positive in July 2003. Of the nine patients who had daily exposure to fingerstick procedures performed by nursing staff, eight had acute HBV infection, compared with none among the seven residents who performed their own fingersticks (RR = undefined; CI = 2.8-undefined). Although receipt of insulin was also significantly associated with infection, two residents with acute HBV infection had not received insulin. Other percutaneous exposures (e.g., podiatric or dental care) were not associated with HBV infection.

Fingerstick procedures were often performed by nursing staff members in a central living area, with diabetes patients seated at a common table. Although residents had their own fingerstick devices, nurses reported occasionally using a pen-like fingerstick device barrel from their own kits to collect consecutive blood samples; a single glucometer was typically used for all residents. Nurses reported that they were discouraged from wearing gloves to decrease the sense of a clinical environment, and hand hygiene was not performed between procedures.

BOX 2. Recommended medical management, training, and oversight measures to prevent patient-to-patient transmission of hepatitis viruses from diabetes-care procedures in long-term-care settings.

- Regularly review patient schedules for fingerstick blood glucose sampling and insulin administration and reduce the number of percutaneous procedures to the minimum necessary for appropriate medical management of diabetes and its complications.
- Ensure that adequate staffing levels are maintained to perform all scheduled diabetes-care procedures, including fingerstick blood glucose monitoring.
- Consider diagnosis of acute viral hepatitis infection in patients with illness that includes hepatic
 dysfunction or elevated liver transaminases (serum alanine aminotransferase and aspartate aminotransferase).
- Provide a full hepatitis B vaccination series to all previously unvaccinated staff members with exposure to blood or body fluids. Check and document postvaccination titers 1–2 months after completion of the vaccination series.
- Establish responsibility for oversight of infection-control activities. Investigate and report any suspected case of newly acquired bloodborne infection.
- Require staff members to know standard precautions and demonstrate proficiency in taking these
 precautions with procedures involving potential blood or body fluid exposures.
- Provide staff members who perform percutaneous procedures with infection-control training that
 includes practical demonstration of aseptic techniques and instruction regarding reporting exposures or breaches. Conduct annual retraining of all staff members who perform procedures
 with exposure to blood or body fluids.
- Assess compliance with infection-control recommendations (e.g., hand hygiene or glove changes) by periodic observation of staff and tracking use of supplies.

Nursing Home C, North Carolina

In May 2003, a case of HBV infection in a resident of nursing home C was reported to the North Carolina Department of Health. During June-July 2003, serologic testing was performed on specimens from all 192 residents; 11 (6%) had acute HBV infection, 16 (8%) were immune, and 165 (86%) were susceptible. No resident had chronic HBV infection. Of 45 residents who received fingersticks for glucose monitoring, eight (18%) had acute HBV infection, compared with three (3%) of 117 residents without this exposure (RR = 6.9; CI = 1.9-25.0). After data were controlled for fingerstick exposures, acute HBV infection was not associated with other percutaneous exposures (e.g., insulin injections, podiatry procedures, or phlebotomy). Two diabetes patients at nursing home C who were potential sources of the outbreak were identified retrospectively; one had clinical symptoms of hepatitis B and serologic markers of acute infection during 2002, whereas the other had chronic HBV infection and died in February 2002.

Interviews with staff and direct observation of glucose-monitoring practices revealed that only single-use lancets were used, and insulin vials were not shared among patients. However, on each wing of the facility, a single glucometer was used for all patients receiving fingersticks; glucometers were not routinely cleaned between patients. On some days, a single healthcare worker performed approximately 20 fingerstick procedures during a single work shift. In an anonymous survey, nursing staff members indicated that some healthcare workers did not always change gloves between patients when performing fingerstick procedures.

Reported by: R Webb, MD, M Currier, MD, J Weir, KM McNeill, MD, Mississippi Dept of Health. E Bancroft, MD, D Dassey, MD, J Maynard, D Terashita, MD, Los Angeles County Dept of Health Svcs, California. K Simeonsson, MD, A Chelminski, J Engel, MD, North Carolina Dept of Health and Human Svcs. JF Perz, DrPH, AE Fiore, MD, IT Williams, PhD, BP Bell, MD, Div of Viral Hepatitis, National Center for Infectious Diseases; T Harrington, MD, C Wheeler, MD, EIS officers, CDC.

Editorial Note:

Lack of adherence to standard precautions and failure to implement long-standing recommendations against sharing fingerstick devices place LTC residents at risk for acquiring infections from bloodborne pathogens such as HBV (2,3,7). In nursing home A, the spring-loaded barrel of a fingerstick device was used for multiple patients. Previous outbreaks have been linked to such devices when the platform or barrel supporting the disposable lancet was reused for multiple patients, when used lancets were stored with unused lancets, or when lancet caps were reused (2,3; CDC, unpublished data, 1999). In assisted living center B, nursing staff members routinely administered fingersticks without wearing gloves or performing hand hygiene between patients, and spring-loaded fingerstick devices were also occasionally shared.

(continued on page 9)

Pneumococcal polysaccharide vaccine (PPV23)

CDC answers your questions

William L. Atkinson, MD, MPH, medical epidemiologist, CDC's National Immunization Program, answers your questions on pneumococcal polysaccharide vaccine (PPV).

How serious is pneumococcal disease?

An estimated 40,000 cases of invasive pneumococcal disease occur annually. Case-fatality rates are high, particularly when disease results in meningitis (~30%) or bacteremia (~20%). In addition, pneumococcal pneumonia, often a secondary complication of influenza, results in an estimated 175,000 hospitalizations annually.

My patient doesn't have a record of receiving PPV, but she believes she may have had it in the past. What should I do?

Persons with uncertain or unknown vaccination status should be vaccinated.

Should all nursing home patients be vaccinated against pneumococcal disease?

Yes. Standing orders for vaccination of persons admitted to long-term care facilities can help simplify the procedure.

Should people with asthma receive PPV?

Asthma is not an indication for routine pneumococcal vaccination unless it occurs with chronic bronchitis, emphysema, or long-term systemic corticosteroid use. However, persons with obstructive lung disease should be vaccinated regardless of the cause.

My patient has had pneumococcal pneumonia. Is vaccination still necessary?

Maybe. More than 80 known serotypes of pneumococcus exist; 23 serotypes are in the current vaccine. Infection with one serotype does not necessarily produce immunity to other serotypes. Please note, however, that vaccination is indicated only for those in a risk group (see table). A history of pneumococcal pneumonia alone is not an indication for vaccination with PPV unless other risk factors are present (see table).

Should HIV-positive patients receive PPV?

Yes. Patients with HIV infection should be given PPV as soon as possible after diagnosis and a one-time revaccination dose at the appropriate interval (see table). The risk of pneumococcal infection is up to 100 times greater in HIV-infected persons than in other adults of similar age. Although severely immunocompromised persons may not respond well to the vaccine, the risk of disease is great enough to warrant vaccination even though there is a chance that the vaccine may not produce an antibody response.

If I give PPV to my patient now, must I wait a month before giving influenza or Td vaccine?

Inactivated influenza vaccine and Td toxoids may be given at the same time as or at any time before or after a dose of PPV. There are no minimum interval requirements between the doses of these or any other inactivated vaccines.

When should I vaccinate patients who are planning to have either a cochlear implant or elective splenectomy?

If time permits, give PPV to such patients at least 2 weeks before surgery.

To obtain a copy of the official CDC recommendation "Prevention of Pneumococcal Disease,"

call (800) CDC-INFO [(800) 232-4636] or go to ftp.cdc.gov/pub/publications/mmwr/rr/rr4608.pdf.

What needle length is recommended for administration of PPV to adults?

Pneumococcal vaccine may be given either IM or SC. Use a 1–1½" needle for IM, depending on muscle mass. For SC, use a 5/8–3/4" needle.

Which patients should also receive the pneumococcal conjugated vaccine (PCV)?

PCV is recommended for all children age less than 24 months as well as children ages 24–59 months with a high-risk medical condition. Consult the ACIP recommendations for more details (*MMWR*, Vol. 49, RR-9, 10/6/00).

Immunocomp	Immunocompetent Persons						
Who needs pneumococcal (PPV) vaccine?	Who in the groups in the left column needs revaccination?						
Vaccinate all persons age 65 years and older.	Revaccination for healthy persons is not recommended. However, if a patient received the first dose prior to age 65, give a single revaccination at age 65 (or older) if at least 5 years have elapsed since the previous dose.						
Vaccinate persons ages 2–64 years who • have chronic cardiovascular disease (including congestive heart failure and cardiomyopathy), chronic pulmonary disease (including COPD and emphysema), or diabetes mellitus or are cochlear implant patients. • have chronic liver disease (including cirrhosis), are alcoholic, or have cerebrospinal fluid leaks. • live in special environments or social settings (including Alaska Natives and certain American Indian populations).	If the patient received the first dose prior to age 65, give a single revaccination at age 65 (or older) if at least 5 years have elapsed since the previous dose.						
Vaccinate persons ages 2–64 years with functional or anatomic asplenia (including persons with sickle cell disease or splenectomy patients).	If a vaccinated patient in this risk group is older than age 10 years, give a single revaccination if at least 5 years have elapsed since the previous dose. If the patient is age 10 years or younger, consider revaccination 3 years after the previous dose.						
Immunocompr	omised Persons						
Vaccinate immunocompromised patients age 2 years and older, including those with HIV infection, leukemia, lymphoma, Hodgkin's disease, multiple myeloma, generalized malignancy, chronic renal failure (including dialysis patients), or nephrotic syndrome; those receiving immunosuppressive therapy (including long-term systemic corticosteroids); and those who have	If a vaccinated immunocompromised patient is older than age 10 years, give a single revaccination if at least 5 years have elapsed since the previous dose. If the patient is age 10 years or younger, consider revaccination 3 years after the previous dose.						

www.immunize.org/catg.d/2015pne.pdf • Item #P2015 (5/05)

received an organ or bone marrow transplant.

While giving an injection, a nurse had blood return in the syringe upon aspirating. What should she have done with the vaccine?

Although aspiration is no longer recommended, if you do aspirate and get a flash of blood, then the procedure is to withdraw the needle and start over. The syringe, needle, and contaminated dose of vaccine should be discarded in a sharps container, and a new syringe and needle should be used to draw up and administer another dose of vaccine. This is a waste of expensive vaccine that could be avoided by simply not aspirating.

What percentage of vaccine recipients will experience an anaphylactic reaction?

It is estimated that for every million doses administered, about one (~0.00001%) will result in an anaphylactic reaction following vaccination. With proper screening, most providers who administer thousands of vaccines in their lifetimes will never see an anaphylactic reaction.

What are the special recommendations on vaccine administration for people with clotting disorders?

This issue is discussed in the 2002 ACIP "General Recommendations on Immunization" [MMWR 2002;51(No. RR-2), 23]. Intramuscular injections should be scheduled shortly after antihemophilia therapy or just prior to a dose of anticoagulant. For both intramuscular and subcutaneous injections a fine needle (23 gauge or smaller) should be used and firm pressure applied to the site, without rubbing, for at least 2 minutes. Providers should avoid administration of vaccines by a route not approved by the FDA (i.e., administration of IM vaccines by the SC route).

Do persons who received chemotherapy need their vaccines repeated?

Vaccines received before starting chemotherapy do not need to be repeated after chemotherapy is completed. Chemotherapy does not negate vaccine-induced immunity. However, revaccination is recommended for persons who are recipients of a hematopoietic stem cell transplant (HSCT), such as a bone marrow transplant, because immunity present before the transplant is lost; it may not be replaced by donor cells.

Vaccinate Adults correction policy

The Immunization Action Coalition works tirelessly to ensure the accuracy of the information we make available. If you find an error, please notify us immediately. We publish notification of significant errors in *Vaccinate Adults* and on our email announcement service *IAC Express*. Be sure you're signed up for this service. Visit www.immunize.org/ express to sign up, or subscribe by sending an email message to express@immunize.org. Enter the word SUBSCRIBE in the "Subject:" field. No message is needed.

Which vaccinations should be given to an adult who has had a stem cell transplant?

Antibody titers to vaccine-preventable diseases (e.g., tetanus, poliovirus, measles, mumps, rubella, and encapsulated bacteria) decline during the 1-4 years after HSCT, if the recipient is not revaccinated. HSCT recipients are at increased risk for certain vaccine-preventable diseases, including those caused by encapsulated bacteria and should receive Hib, PPV, and influenza vaccines at a minimum. Other vaccines, such as tetanus and diphtheria toxoids, inactivated polio vaccine, and MMR should also be repeated. For a complete discussion of the indications and schedule of vaccination, see "Guidelines for Preventing Opportunistic Infections Among Hematopoietic Stem Cell Transplant Recipients: Recommendations of CDC, the Infectious Diseases Society of America, and the American Society of Blood and Marrow Transplantation." MMWR 2000;49(No. RR-10). A summary of this document is available on the National Immunization Program website at www.cdc.gov/ nip/publications/hsct-recs.pdf.

Hepatitis A and B

by Linda A. Moyer, RN, and Eric E. Mast, MD, MPH

Should healthcare employees who have no patient contact but clean areas that could be contaminated with blood or other body fluids be given hepatitis B vaccination?

Yes. Persons who have a reasonable expectation of being exposed to blood on the job, including custodial workers who clean areas contaminated with blood or other body fluids, should be given hepatitis B vaccine. However, healthcare employees who would not be expected to have occupational risk, such as receptionists, managers and administrators, billing staff, and general office workers do not need to be given the vaccine. All staff persons who have a reasonable expectation of blood exposure should receive training on standard precautions for prevention of bloodborne infection, such as using gloves when cleaning up potentially infectious materials.

I read about a new study showing an association between recombinant hepatitis B vaccine and multiple sclerosis (MS) in adults. What can I tell my patients who are worried about this issue?

The benefits of hepatitis B vaccine are well documented. As many published studies and extensive reviews indicate, hepatitis B vaccine is safe and effective. Millions of persons worldwide have received hepatitis B vaccine without developing MS or any other autoimmune disease.

The study to which you refer, "Recombinant Hepatitis B Vaccine and the Risk of Multiple Sclerosis: A Prospective Study," was published September 14, 2004, in *Neurology*. This study has a number of important weaknesses. For example, the main finding of the study is based on 11 people.

In the study, only 11 of the 163 people who had MS had ever received hepatitis B vaccine—the other 152 people with MS had never received hepatitis B vaccine. As such, the sample size is too small to draw definitive conclusions. In addition, the researchers did not verify the vaccination histories of the people in the study.

Both CDC and WHO's Global Advisory Committee on Vaccine Safety have published responses to this article. Access the original article abstract and these responses on IAC's hepatitis B vaccine safety page at www.immunize.org/safety/hepb.htm.

Should daycare workers be routinely vaccinated against hepatitis A?

No. Although HAV infection can occur at daycare centers due to poor hygiene among children wearing diapers and improper handling of diapers by staff, the results of serologic studies do not indicate an increased prevalence of HAV infection among staff at daycare centers compared with control populations.

How do I interpret some of the common hepatitis B panel results?

Tests	Results	Interpretation
HBsAg anti-HBc anti-HBs	negative negative negative	susceptible
HBsAg anti-HBc anti-HBs	negative negative positive with ≥10mIU/mL*	immune due to vaccination
HBsAg anti-HBc anti-HBs	negative positive positive	immune due to natural infection
HBsAg anti-HBc IgM anti-HBc anti-HBs	positive positive positive negative	acutely infected
HBsAg anti-HBc IgM anti-HBc anti-HBs	positive positive negative negative	chronically infected
HBsAg anti-HBc anti-HBs	negative positive negative	four interpretations possible†

^{*}Postvaccination testing, when it is recommended, should be performed 1–2 months following the last dose of vaccine. (Infants born to HBsAg-positive mothers should be tested 3–9 months after the last dose)

- May be distantly immune, but the test may not be sensitive enough to detect a very low level of anti-HBs in serum.
- 3. May be susceptible with a false positive
- 4. May be chronically infected and have an undetectable level of HBsAg present in the serum.

^{†1.} May be recovering from acute HBV infection.



Hepatitis A and B lab tests Hepatitis A lab nomenclature

anti-HAV: Antibody to hepatitis A virus. This diagnostic test detects total antibody of both IgG and IgM subclasses of HAV. Its presence indicates either acute or resolved infection.

IgM anti-HAV: *IgM antibody subclass of anti-HAV.* Its presence indicates a recent infection with HAV (\leq 6 mos). It is used to diagnose acute hepatitis A.

Hepatitis B lab nomenclature

HBsAg: *Hepatitis B surface antigen* is a marker of infectivity. Its presence indicates either acute or chronic HBV infection.

anti-HBs: Antibody to hepatitis B surface antigen is a marker of immunity. Its presence indicates an immune response to HBV infection, an immune response to vaccination, or the presence of passively acquired antibody. (It is also known as **HBsAb**, but this abbreviation is best avoided since it is often confused with abbreviations such as HBsAg.)

anti-HBc (total): Antibody to hepatitis B core antigen is a nonspecific marker of acute, chronic, or resolved HBV infection. It is not a marker of vaccine-induced immunity. It may be used in prevaccination testing to determine previous exposure to HBV infection. (It is also known as **HBcAb**, but this abbreviation is best avoided since it is often confused with other abbreviations.)

IgM anti-HBc: *IgM antibody subclass of anti-HBc.* Positivity indicates recent infection with HBV (≤6 mos). Its presence indicates acute infection.

HBeAg: Hepatitis B "e" antigen is a marker of a high degree of HBV infectivity, and it correlates with a high level of HBV replication. It is primarily used to help determine the clinical management of patients with chronic HBV infection.

Anti-HBe: Antibody to hepatitis B "e" antigen may be present in an infected or immune person. In persons with chronic HBV infection, its presence suggests a low viral titer and a low degree of infectivity.

HBV-DNA: *HBV Deoxyribonucleic acid* is a marker of viral replication. It correlates well with infectivity. It is used to assess and monitor the treatment of patients with chronic HBV infection.

Hepatitis B Virus Transmitted in U.S. . . .

(continued from page 6)

In nursing home C, as with other recent outbreaks (8; CDC, unpublished data, 2002), transmission of HBV among residents with diabetes occurred despite use of single-use fingerstick devices or insulin medication vials that were dedicated for individual patient use. In these settings, glucose monitors, insulin vials, or other surfaces contaminated with blood from an HBV-infected person might have resulted in transfer of infectious virus to a healthcare worker's gloves and to the fingerstick wound or subcutaneous injection site of a susceptible resident. Similar indirect transmission of HBV in healthcare settings through contaminated environmental surfaces or inadequately disinfected equipment has been reported with other healthcare procedures, such as dialysis (6,9). HBV is stable at ambient temperatures; infected patients, who often lack clinical symptoms of hepatitis, can have high concentrations of HBV in their blood or body fluids (6). To prevent patient-to-patient transmission of infections through cross-contamination, healthcare providers should avoid carrying supplies from resident to resident and avoid sharing devices, including glucometers, among residents.

The risk for patient-to-patient transmission of HBV infection can be reduced by implementing specific prevention measures (Boxes 1 and 2). LTC staff often perform numerous percutaneous procedures; frequent blood glucose monitoring increases opportunities for bloodborne pathogen transmission. The outbreak investigations reported here identified residents with diabetes who received fingersticks from nursing staff members as often as four times per day, according to their physician's routine orders, despite having consistently normal glucose levels. Expert panels have concluded that approximately 8 years are needed before the benefits of glycemic control result in reductions in microvascular complications (1, 10). In LTC settings, schedules for fingerstick blood sampling of individual patients should be reviewed regularly to reduce the number of percutaneous procedures to the minimum necessary for their appropriate medical management. In each of the investigations described in this report, implementation of infectioncontrol measures (Boxes 1 and 2) was recommended, along with follow-up serologic testing for markers of HBV.

An estimated 70,000–80,000 HBV infections occur each year in the United States. Most of these infections occur among young adults with behavioral risk factors (i.e., sexual contact and injection-drug use); these adults should receive hepatitis B vaccine. Preventing transmission of HBV among patients in long-term–care settings requires adherence to recommended infection-control practices and prompt response to identified instances of transmission. Routine hepatitis B vaccination or screening of LTC residents is not recommended. In the outbreaks described in this report, initial cases were not identified or investigated in a timely fash-

ion, resulting in missed opportunities to correct deficient practices and interrupt transmission. Evidence of acute viral hepatitis in any LTC resident should prompt a thorough investigation. For a case involving a resident with diabetes, fingerstick blood sampling procedures and insulin administration should receive particular scrutiny. Health departments should encourage reporting of such cases and offer assistance in identifying the source of infection. CDC continues to support investigations in LTC and other healthcare settings and is working toward improved implementation of the infection-control recommendations described in this report.

Acknowledgments

The findings in this report are based, in part, on data provided by C Ranck, R Hotchkiss, B Amy, MD, Mississippi Dept of Health. J Rosenberg, MD, Div of Communicable Disease Control, California Dept of Health Svcs. P MacDonald, PhD, Dept of Epidemiology, Univ of North Carolina, Chapel Hill; S Smith, P Poole, North Carolina Dept of Health and Human Svcs. M Viray, Epidemiology Program Office, CDC.

References

- American Diabetes Association. Standards of medical care in diabetes. Diabetes Care 2004;27:S15–35.
- CDC. Nosocomial transmission of hepatitis B virus associated with a spring-loaded fingerstick device—California. MMWR 1990;39:610–3.
- CDC. Nosocomial hepatitis B virus infection associated with reusable fingerstick blood sampling devices—Ohio and New York City, 1996. MMWR 1997;46:217–21.
- CDC. Update: universal precautions for prevention of transmission of human immunodeficiency virus, hepatitis B virus, and other bloodborne pathogens in healthcare settings. MMWR 1988;37:377–88.
- American Association of Diabetes Educators. Educating providers and persons with diabetes to prevent the transmission of bloodborne infections and avoid injuries from sharps. Chicago, IL: American Association of Diabetes Educators; 1997. Available at http://www.aadenet.org/ Public Affairs/PositionStatements/EducProvidersBloodborne Infetions.pdf.
- Williams IT, Perz JF, Bell BP. Viral hepatitis transmission in ambula tory health care settings. Clin Infect Dis 2004;38:1592

 –8.
- Desenclos JC, Bourdiol-Razes M, Rolin B, et al. Hepatitis C in a ward for cystic fibrosis and diabetic patients: possible transmission by spring-loaded finger-stick devices for self-monitoring of capillary blood glucose. Infect Control Hosp Epidemiol 2001;22:701-7.
- Khan AJ, Cotter SM, Schulz B, et al. Nosocomial transmission of hepatitis B virus infection among residents with diabetes in a skilled nursing facility. Infect Control Hosp Epidemiol 2002;23:313–8.
- CDC. Recommendations for preventing transmission of infections among chronic hemodialysis patients. MMWR 2001;50(No. RR-5).
- Brown AF, Mangione CM, Saliba D, Sarkisian CA; California Healthcare Foundation/American Geriatrics Society Panel on Improving Care for Elders with Diabetes. Guidelines for improving the care of the older person with diabetes mellitus. J Am Geriatr Soc 2003;51: S265–80.

Do you have patients who are HBsAg-positive?

They need medical monitoring,
including liver cancer
screening; many can benefit
from treatment.

The FDA licenses four medications for treatment in the U.S. They are interferon alfa-2b (administered subcutaneously); and adefovir dipivoxil, entecavir, and lamivudine (administered orally).

Consult a liver specialist experienced in the treatment of viral hepatitis for appropriate monitoring guidelines and for help in determining which of your patients might benefit from treatment.

Vaccine Storage and Handling

Additional materials on vaccine handling and storage are available on IAC's website at www.immunize.org/free.


For a ready-to-copy 8½" x 11" version of this piece, go to www.immunize.org/catg.d/p3035chk.pdf.

Here a	re the 20 n	nost important things you can do to safeguard your vaccine supply. Are you doing them all?
Review	ing this list	can help you improve your clinic's vaccine management practices.
Yes	No	
		. We have a designated person in charge of the handling and storage of our vaccines.
	2	. We have a back-up person in charge of the handling and storage of our vaccines.
	3	. A vaccine inventory log is maintained that documents:
		Vaccine name and number of doses received
		Date the vaccine was received
		Arrival condition of vaccine
		Vaccine manufacturer and lot number
		Vaccine expiration date
	4	Our refrigerator for vaccines is either household-style or commercial-style, NOT dormitory-style. The freezer compartment has a separate exterior door.
	5	We do NOT store any food or drink in the refrigerator or freezer.
		. We store vaccines in the middle of the refrigerator or freezer, and NOT in the door.
_	7	 We stock and rotate our vaccine supply so that the newest vaccine of each type (with the longest expiration date) is placed behind the vaccine with the shortest expiration date.
	8	We check vaccine expiration dates and we first use those that will expire soonest.
	9	
	10	We always keep a thermometer in the refrigerator.
		, ,
	12	
	13	
	14	
	15	
_	16	
	17	'. We have a "Do Not Unplug" sign next to the refrigerator's electrical outlet.
	18	
	10	In the event of a reingerator failure, we take the following steps: We assure that the vaccines are placed in a location with adequate refrigeration.
		We mark exposed vaccines and separate them from undamaged vaccines.
		We note the refrigerator or freezer temperature and contact the vaccine manufac-
		turer or state health department to determine how to handle the affected vaccines
		We follow the vaccine manufacturer's or health department's instructions as to whether the affected vaccines can be used, and, if so, we mark the vials with the revised expiration date provided by the manufacturer or health department.
	19	 We have obtained a detailed written policy for general and emergency vaccine management from our local or state health department.
	20	I. If all above answers are "yes," we are patting ourselves on the back. If not, we have assigned someone to implement needed changes!


For a ready-to-copy 8½" x 11" version of this piece, go to www.immunize.org/catg.d/p3048.pdf.

Vaccine Har	
Outdated or improperly stored v	accines won't protect patients!
Maintain freezer temperature at 5°F (-15°C) or colder Maintain refrigerator temperature at 35–46°F (2-8°C)	Influenza (LAV) MMR* Varicella DTa.P. DT.T. Hib Hepatitis A Hepatitis B Influenza (TTV)
at 35-46°F (2-5°C)	MMR* Meningococcal Presumococcal (PPV & PCV)
	Chabillan hammanahaman
Order vaccine carefully. Inventory your vaccine at least monthly and before placing	Stabilize temperatures. Store ice packs in the freezer and large jugs of water in the
an order. Expired vaccine must never be used and is money wasted!	refrigerator along with the vaccine. This will help maintail a stable, cold temperature in case of a power failure or if th refrigerator or freezer doors are opened frequently or lef
Store vaccine correctly. [†]	open. Frequent opening of the refrigerator unit's doors ca
Refrigerate or freeze immediately upon receiving shipment. Do not store vaccine in the door of the refrigerator or freezer. Inactivated vaccines should always be placed in the middle	lead to temperature variations inside, which could affect vaccine efficacy. For this reason you should not store footor beverages in the refrigerator or freezer.
of the refrigerator far enough away from the freezer com- partment to protect them from freezing.	Safeguard the electrical supply to the refrigerator
partitient to protect them from neezing.	Make sure the refrigerator is plugged into an outlet in a pro
Always use the vaccine with the earliest expiration date first. Move vaccine with the earliest expiration date to the front	tected area where it cannot be disconnected accidentally Label the refrigerator, electrical outlets, fuses, and circuibreakers on the power circuit with information that clearly
and mark it to be used first. Keep vials in their boxes. Never	identifies the perishable nature of vaccines and the immedi
use outdated vaccine.	ate steps to be taken in case of interruption of power (us
	DO NOT UNPLUG stickers). If your building has auxiliar power, use the outlet supplied by that system.
*MMR may be stored in either the freezer or the refrigerator.	
[†] Refer to package insert for specific instructions on the storage of each vaccimmediately place the vaccine in recommended storage and call the vaccin been affected. For other questions, call the immunization program at you	ne manufacturer(s) to determine whether the potency of the vaccine(s) has
Record your health department's phone number here:	
Adapted by the Immunization Action Coalition, courtesy of the Minnesota Departm	nent of Health
	www.immunize.org/catg.d/p3048.pdf • Item #P3048 (11/0

For a ready-to-copy 8½" x 11" version of this piece, go to www.immunize.org/catq.d/p3036.pdf.



For a ready-to-copy 8½" x 11" version of this 2-page piece, go to www.immunize.org/catg.d/p3039.pdf. (For Celsius, go to www.immunize.org/news.d/celsius.pdf.)



*Instructions recorded is in potency of the and 4. Document	the hatel	m "X" in t hed zone: (s) has be	he box th 1. Store to affecte	at corresp the vaccir d, 3. Call	onds with the under p	the temper roper con-	rature. T	quickly as	possible,	present ur 2. Call th	se vaccine	e temper	cturer(s)	o determi	omocratui	rs 16–3 rr the
Day of Month	16	17	18	19	20	21	22	23	24	25	26	27	28	29	30	31
Exact Time	- :	- :		- :	1	- :	- :	-	-:	- :	- :	- :	1 :	- :	- :	
'F Temp	am t pm	am r pm	am i pm	am r pm	am 1 pm	am t pm	am 1 pm	am 1 pm	am 1 pm	am 1 pm	am i pm	am 1 pm	am 1 pm	am t pm	am I pm	am t po
45	200	Take	imin	nodis	10.20	tion	it to	nnor	otriro	10.11	eha	doid	secti	nn?		1000
47.0	100	Terne		iic que	to at	uqu	11 10	IIDEI		13.11	one	MOM	DOCU		0000	
46"		-	-	-		-	1	-		-	-	-	1	-	1	
45°																
n 43°	H		H	++		+		-	\vdash	+		- :	+:		⊢:-	-
B 45	-	-	-	+	++	-	-			-	-	-	++	-		+
B 41	-	-	-	1	1			1	-	-	-	- 1	1	-	-	1
B 40°		-:-	-:-	- :	1	-:	- :	-:	-:	-:	- :	- :	-:-	- :	-:-	
ğ 20°				-	-				-:-				-			-:-
B 38°	-	-	-	-	++	-	-			-	-		-	-	-	-
8 36°				- :		- :	- :			- :		- :	-	-		-
E 35.	- :	- :		- :	1	- :	- :		-:	- :	- :	- :	1 :	- :	- :	
\$ 74.	711/011	1000		700	70000	111/211	7111/111	00000	100.00	111/011	900	m_{m}	1111111	70000	70000	1000
73-	-															000
11-11	Te	ke	im	me	dia	e a	eti	Dn-	it te	mr	era	itu	re is	s in		-
11/1/20-11	100	1000	100.00	1000			400		-	-	00.00	0000	100.00	1000	000	
11111 20111	1118111	1117(11)	(11)(11)	0000		120	ed	se	etio	n	11171113	1111111	1118/11	1119111	1111.011	0000
11/22/	111011	III III	alaan	discon	1000	1000	aroni	90011	distan	allen	111/111	THE THE	1110111	all soll	111/11/11	00.0
8 2		1112111				777							00:00			1000
2 60	1000	111.11	400	11111	1	113	111111	111111	111111	111111	1111111		111111	111111	1111111	100
8 5												-				
ğ 4°		_:_					_:_					_:				
Room temp					- : -			⊢÷-								+
Stuff Initials	-		\rightarrow	++				\rightarrow	-				++-		\rightarrow	-

Essential Immunization Resources from IAC

You may have noticed that the content of this resource page of *Vaccinate Adults* has changed dramatically. IAC's individual print materials for health professionals and patients are no longer listed here for you to order. BUT, they are still available free of charge on our main website at www.immunize.org/free. All print materials are CDC reviewed, ready-to copy, and available for your immediate use.

To access all IAC print materials, go to www.immunize.org/free.

In addition, at IAC we've invested in a high-quality CD-ROM burner and are producing CDs containing the most current versions of more than 100 of IAC's print materials. We are offering the CD as a special thank-you to IAC partners who contribute \$75 or more. To receive the CD, please read the section below left, I Want to Support IAC.

You can also receive the CD-ROM when you contribute \$75 or more online at www.immunize.org/join.

I Want to Support IAC!							
I am a 🔲 new 🚨 renewing contributor.							
Here is my contribution: (I will receive 2 issues of <i>Vaccinate Adults</i> , plus a set of IAC's 15 most popular print pieces, such as the "Summary of Recommendations for Adult Immunization.")							
□\$75 □\$50 □\$100 □\$150 □\$200 □\$250 □\$500 other: \$							
☐ I'm supporting IAC at a \$75 level or higher. Please send me a CD of all IAC print materials in English and available Spanish translations, as well as Vaccine Information Statements (VISs) in English & Spanish. ☐ I don't need a CD, thanks! Total contribution: \$							

Essential Immunization Resources

CD-ROM of IAC print materials

FREE with a contribution of \$75 or more (see above). The CD contains all IAC's ready-to-print materials in English and any translations available in Spanish Includes VISs in English & Spanish

u	valiable in opanion. Includes vios in English a opanion.	
Qty.	Videos and DVD (details p. 3)	Amt.
V2	2010 Videotape: How to Protect Your Vaccine Supply	5
V2	2020 Videotape: Immunization Techniques: Safe, Effective, Caring \$3	30
D2	2020 DVD: Immunization Techniques: Safe, Effective, Caring\$3	30
	Adult Vaccination Guide	
	SOLD OUT — CD-ROM coming soon!	
R2	2070 Adults Only Vaccination: A Step-by-Step Guide (includes the	יינו
	two videos listed above)\$3	ზ
	Record cards (details p. 3) and slides	
R2	2005 Adult immunization record card: 250 cards/box; 1 box–\$35;	Φ.
c	2 boxes—\$65; 3 boxes—\$90; 4 boxes—\$110	\$
ა	□En □Sp (check both boxes to receive both scripts)	25
	Subscriptions to our publications	
J2	2001 Vaccinate Adults, 1-year subscription (2 issues) FREE with a contribution \$2	20
J1	1001 Needle Tips, 1-year subscription (2 issues)\$2	25
10	3001 Vaccinate Women, 1-year subscription (1 issue)	n

Ready to order? Please read this first!

- 1. Whether you order by check, credit card, or purchase order, complete both parts of this form (the ordering information to the left and the payment and shipping information below). Our federal ID# is 41-1768237.
- 2. To order by check (in U.S. dollars only), make your check payable to Immunization Action Coalition. Mail it with this order form in the enclosed envelope addressed to Immunization Action Coalition, 1573 Selby Avenue, Suite 234, St. Paul, MN 55104
- 3. To order by purchase order, include your purchase order number in the Method of Payment section below. Mail this form to the address above or fax it to (651) 647-9131.
- 4. To order by credit card, include your credit card information in the Method of Payment section below. Mail this form to the address above or fax it to (651) 647-9131.
- 5. No charge for shipping small orders within the U.S. We ship by fourth-class mail: delivery in 3 weeks or less.

Method of payment: ☐ Check enclosed ☐ Purchase order #										_
Exp. date		☐ Visa	☐ D	☐ Discover						
Card #										
Name/Title										
Organization										
Shipping address	(Chec	k one: T	his is my	org	anizatio	on addr	ess (□ hom	ne addr	ess)
City/State/Zip										
_()										
Telephone										
Email address										ilcode
							(from v	our ado	dress im	iprint)

Grand Total \$

Act on your commitment to disease prevention—support IAC!



Deborah L. Wexler, MD IAC Executive Director

Dear Colleagues,

Like thousands of *Vaccinate Adults* readers, we at IAC care deeply about improving the delivery of immunization services so that millions more children and adults are protected and more lives are saved.

IAC plays a key role in disease prevention by creating and distributing materials for health professionals and patients. These include print materials, videos, websites, and email news services that enhance the delivery of vaccination services and communication about the value, efficacy, and safety of vaccines.

In recent years, thousands of you have contributed to IAC's work. Here are some ways you can help us now.

Send us your personal contribution. Please fill out the form below. Fax it to us at (651) 647-9131, use the enclosed envelope, or, if you prefer to contribute online, visit www.immunize.org/join.

Send us a workplace contribution. Whether a private practice, hospital, health plan, or corporation, your workplace can contribute. IAC is a well-run

organization that makes efficient use of funds (access our IRS 990 form online at www.guidestar.org). Call me if you would like more information.

Order our materials singly or in bulk. Thousands of individuals, health departments, health plans, medical society chapters, and other groups have ordered single or bulk copies of our videos, immunization record cards, and resource guides for distribution throughout their organizations. IAC's Essential Immunization Resources (on page 11) are excellent items to consider.

Spread the word about IAC. If you find our materials valuable, please tell your colleagues about them, including *IAC Express*, our email news service (see page 2), and our two main websites, www.immunize.org and www.vaccineinformation.org.

Finally, *Vaccinate Adults* readers, you have our deepest appreciation for your generous support over the years. You are our valued—and vital—partners; we are grateful for your help. If you are a new contributor, or if it's been a while since you contributed, please take a few minutes to do so now. IAC relies on your support.

Description

Deborah L. Wexler, MD, Executive Director deborah@immunize.org or (651) 647-9009

IAC needs thousands of contributors. Can we please count on you?

Thank you to CDC!

CDC's National Immunization Program and the Division of Viral Hepatitis, National Center for Infectious Diseases, provide invaluable technical and financial support.

Thank you, readers!

We greatly appreciate your financial support and your comments and suggestions.

Thank you to our major supporters!

We deeply appreciate your generosity.

- Merck & Co., Inc.
- GlaxoSmithKline
- sanofi pasteur
- MedImmune, Inc.
- Wyeth Vaccines
- Baxter Healthcare
- Chiron Vaccines
 - Talecris Biotherapeutics, Inc.
 - American Pharmacists Association

A special thank you to the Mark and Muriel Wexler Foundation.

IAC receives funding from a variety of sources, both public and private, but maintains strict control over the content of its publications.

May 2005

Your tax-deductible contribution will help hundreds of thousands of health professionals and patients
gain access to reliable immunization information. When you contribute \$75 or more, you'll receive an
extensive collection of IAC's ready-to-print materials on a CD in English, as well as any translations
available in Spanish. The CD also contains VISs in English and Spanish.

available in Spanish. The CD also contains VISs in English and Spanish. I want to contribute to the Immunization Action Coalition!

Name/Title:								
Organization:								
Address:								
City/State/Zip:								
Phone and Email:								
	0\$100 _)\$	250 _	\$ c	ther	
I'm supporting IAC at a \$ English and Spanish. (Ac I don't need a CD, thanks	cess other translatio		ıt www.ir	nmunize.o	rg/free.)		oin.	
Method of payment:	Check enclosed	☐ Credit Ca	ırd [_ P.O. #				
Fax this form to (651) 647-9131 or use the enclosed envelope.	☐ Visa ☐ Maste	rcard 🖵 Am. E	xpress [Discover	Exp. Da	te		

Immunization Action Coalition

Vaccinate Adults!

1573 Selby Avenue, Suite 234 Saint Paul, MN 55104 Nonprofit Org. U.S. Postage PAID Permit No. 3388 Champlin, MN